

Parameter	Rating	Units	
Drain-to-Source Voltage - V _{(BR)DSX}	350	V	
Max On-Resistance - R _{DS(on)}	14	Ω	
Max Power			
SOT-89 Package	1.1	14/	
SOT-223 Package	2.5	W	

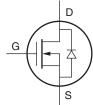
Features

- 350V Drain-to-Source Voltage
- Depletion Mode Device Offers Low R_{DS(on)} at Cold Temperatures
- Low On-Resistance: 8Ω (Typical) @ 25°C
- Low V_{GS(off)} Voltage
 High Input Impedance
- Low Input and Output Leakage
- Small Package Size SOT-89 and SOT-223
- PC Card (PCMCIA) Compatible
- PCB Space and Cost Savings

Applications

- LED Drive Circuits
- Telecommunications
- Normally On Switches
- Ignition Modules
- Converters
- Security
- Power Supplies
- Regulators

Circuit Symbol



Description

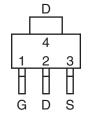
The CPC3708 is a N-channel, depletion mode Field Effect Transistor (FET) that is available in an SOT-223 package (CPC3708Z) and an SOT-89 package (CPC3708C). Both utilize IXYS Integrated Circuits Division's proprietary third-generation vertical DMOS process that realizes world class, high voltage MOSFET performance in an economical silicon gate process. The vertical DMOS process vields a highly reliable device, particularly for use in difficult application environments such as telecommunications, security, and power supplies.

CPC3708Z and the CPC3708C have a typical on-resistance of 8Ω and a drain-to-source voltage of 350V. As with all MOS devices, the FET structure prevents thermal runaway and thermally induced secondary breakdown.

Ordering Information

Part Number	Description
CPC3708CTR	SOT-89: Tape and Reel (1000/Reel)
CPC3708ZTR	SOT-223: Tape and Reel (1000/Reel)

Package Pinout:



Pin Number	Name
1	GATE
2	DRAIN
3	SOURCE
4	DRAIN









Absolute Maximum Ratings @ 25°C

Parameter	Ratings	Units
Drain-to-Source Voltage (V _{(BR)DSX})	350	V
Gate-to-Source Voltage (V _{GS})	±20	V
Total Package Dissipation ¹		
SOT-89	1.1	w
SOT-223	2.5	VV
Operational Temperature	-40 to +110	°C
Storage Temperature	-40 to +125	°C

¹ Mounted on 1"x1" FR4 board.

Absolute Maximum Ratings are stress ratings. Stresses in excess of these ratings can cause permanent damage to the device. Functional operation of the device at conditions beyond those indicated in the operational sections of this data sheet is not implied.

Electrical Characteristics @25°C (Unless Otherwise Specified)

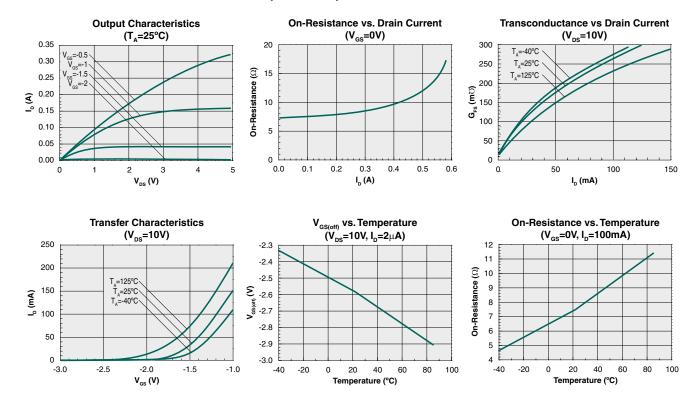
Parameter	Symbol	Conditions	Min	Тур	Max	Units
Gate-to-Source Voltage	V _{GS}	I _D =60mA, V _{DS} =5V	-1.005	-	-1.735	٧
Gate-to-Source Off Voltage	V _{GS(off)}	$I_{D}=2\mu A, V_{DS}=10V, V_{DS}=100V$	-2	-	-3.6	V
Drain-to-Source Leakage Current I _{DS/of}	1	V _{GS} = -5V, V _{DS} =190V	-	-	20	nA
Diam-to-Source Leakage Current	^I DS(off)	V _{GS} = -5V, V _{DS} =350V	-	-	1	μΑ
Drain Current	1	$V_{GS} = -2.7V, V_{DS} = 5V, V_{DS} = 50V$	-	-	5	mA
	'D	V _{GS} = -0.57V, V _{DS} =5V	130	-	-	mA
On-Resistance	R _{DS(on)}	V_{GS} = -0.35V, I_{DS} =50mA	-	8	14	Ω
Gate Leakage Current	I _{GSS}	V _{GS} =±20V	-	-	100	nA
Gate Capacitance	C _{ISS}	$V_{DS} = V_{GS} = 0V$	-	-	300	pF

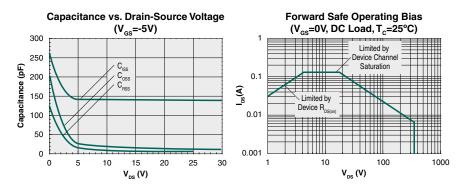
Thermal Resistance

Package	Parameter	Symbol	Conditions	Min	Тур	Max	Units
SOT-89	Junction to Case	$R_{\theta JC}$	_		-	50	°C/W
	Junction to Ambient	$R_{\theta JA}$				90	
SOT-223	Junction to Case	$R_{\theta JC}$				14	C/VV
	Junction to Ambient	$R_{\theta JA}$	-	-	-	55	



CPC3708Z (SOT-223) PERFORMANCE DATA*





R03 www.ixysic.com 3

^{*}The Performance data shown in the graphs above is typical of device performance in SOT-223 Package. For guaranteed parameters not indicated in the written specifications, please contact our application department.



Manufacturing Information

Moisture Sensitivity

All plastic encapsulated semiconductor packages are susceptible to moisture ingression. IXYS Integrated Circuits Division classified all of its plastic encapsulated devices for moisture sensitivity according to the latest version of the joint industry standard, IPC/JEDEC J-STD-020, in force at the time of product evaluation. We test all of our products to the maximum conditions set forth in the standard, and guarantee proper operation of our devices when handled according to the limitations and information in that standard as well as to any limitations set forth in the information or standards referenced below.

Failure to adhere to the warnings or limitations as established by the listed specifications could result in reduced product performance, reduction of operable life, and/or reduction of overall reliability.

This product carries a **Moisture Sensitivity Level (MSL) rating** as shown below, and should be handled according to the requirements of the latest version of the joint industry standard **IPC/JEDEC J-STD-033**.

Device	Moisture Sensitivity Level (MSL) Rating
CPC3708C / CPC3708Z	MSL 1

ESD Sensitivity



This product is ESD Sensitive, and should be handled according to the industry standard JESD-625.

Reflow Profile

This product has a maximum body temperature and time rating as shown below. All other guidelines of **J-STD-020** must be observed.

Device	Maximum Temperature x Time
CPC3708C / CPC3708Z	260°C for 30 seconds

Board Wash

IXYS Integrated Circuits Division recommends the use of no-clean flux formulations. However, board washing to remove flux residue is acceptable, and the use of a short drying bake may be necessary. Chlorine-based or Fluorine-based solvents or fluxes should not be used. Cleaning methods that employ ultrasonic energy should not be used.



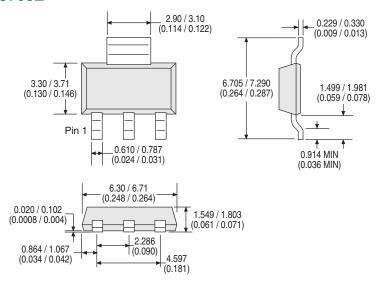




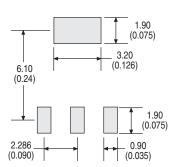


MECHANICAL DIMENSIONS

CPC3708Z

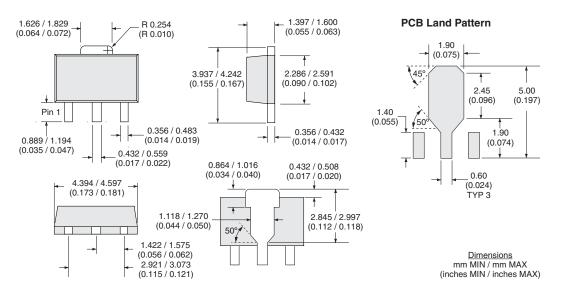


PCB Land Pattern



<u>Dimensions</u> mm MIN / mm MAX (inches MIN / inches MAX)

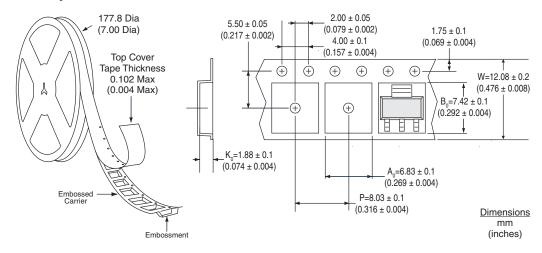
CPC3708C



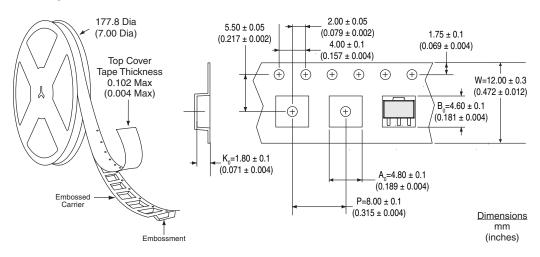


MECHANICAL DIMENSIONS

CPC3708ZTR Tape & Reel



CPC3708CTR Tape & Reel



For additional information please visit our website at: www.ixysic.com

IXYS Integrated Circuits Division makes no representations or warranties with respect to the accuracy or completeness of the contents of this publication and reserves the right to make changes to specifications and product descriptions at any time without notice. Neither circuit patent licenses nor indemnity are expressed or implied. Except as set forth in IXYS Integrated Circuits Division's Standard Terms and Conditions of Sale, IXYS Integrated Circuits Division assumes no liability whatsoever, and disclaims any express or implied warranty, relating to its products including, but not limited to, the implied warranty of merchantability, fitness for a particular purpose, or infringement of any intellectual property right.

The products described in this document are not designed, intended, authorized or warranted for use as components in systems intended for surgical implant into the body, or in other applications intended to support or sustain life, or where malfunction of IXYS Integrated Circuits Division's product may result in direct physical harm, injury, or death to a person or severe property or environmental damage. IXYS Integrated Circuits Division reserves the right to discontinue or make changes to its products at any time without notice.